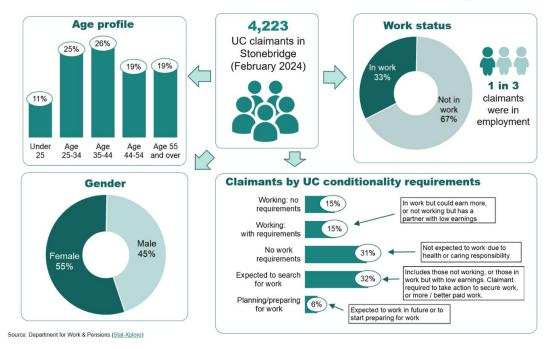
## Appendix 1: Stonebridge demographics and need

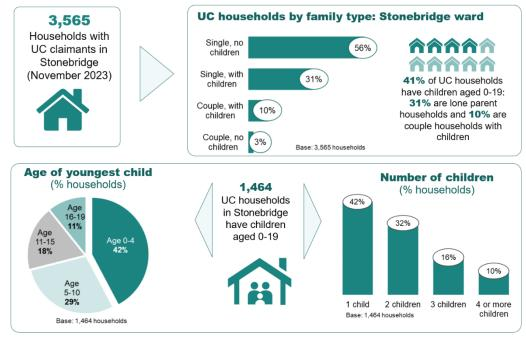
## Image 1: Overview of Universal Credit claimants in Stonebridge



## **Universal Credit claimants in Stonebridge**

## Image 2: Overview of Universal Credit households in Stonebridge

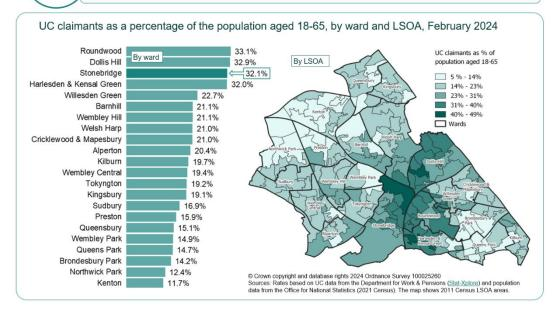




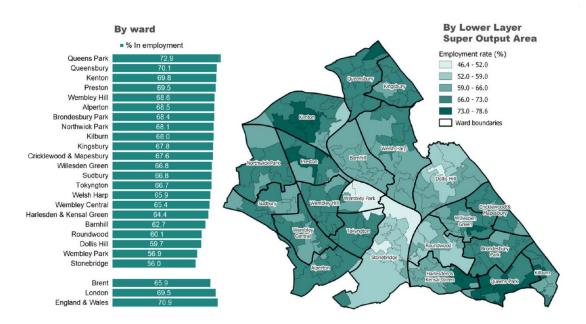
Source: Department for Work & Pensions (Stat-Xplore). DWP data define children or young people as those living in the household aged 0-19.

## Image 3: Overview of Universal Credit claimant rates by ward Universal Credit claimants by ward: <u>rates</u>

**48,830** Brent residents are reliant on Universal Credit (UC) - **21%** of the working age population. The percentage of residents on UC is highest in the wards of Roundwood, Dollis Hill and Stonebridge: in these wards, around **1 in 3** working age residents are UC claimants.

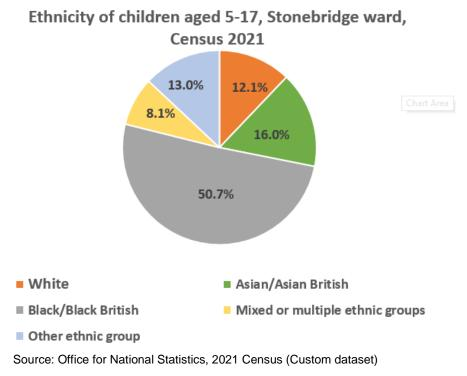


## Image 4: Employment rate by ward and Lower Layer Super Output Area

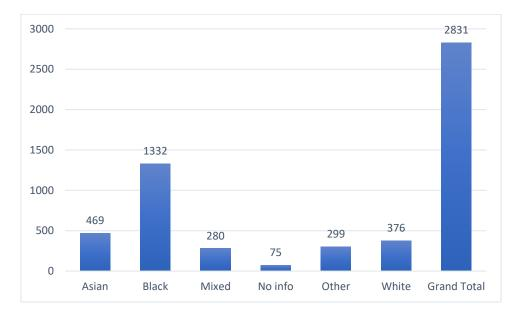


Source: Office for National Statistics, 2021 Census

### Image 5: Ethnicity by age (5-17 years old) of those living in the Stonebridge Ward (Census 2021)

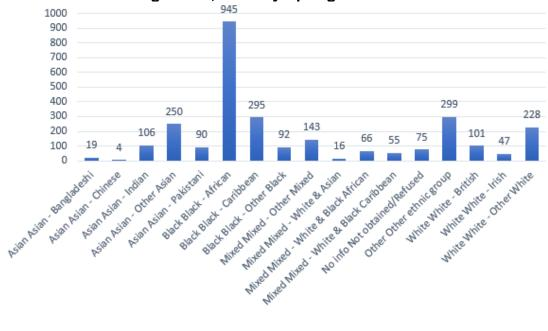


# Image 6 – Ethnicity (5 categories) of pupils (4-16 years old) residing in Stonebridge ward



Source: January/Spring Term 2024 Schools Census

Image 7 - Ethnicity (17 categories) of pupils (4-16 years old) residing in Stonebridge ward, January/Spring Term 2024 census



Source: January/Spring Term 2024 Schools Census